PHILLIPS II® DRIVE SYSTEM

DRIVER SIZES

0 THRU 5

SCREW SIZES

1.6MM (#0) THRU M12 (9/16 IN)

APPLICATIONS

INSTRUMENT PANELS

MACHINE SCREWS

INTERIOR COMPONENTS

DOOR PANELS & ATTACHMENTS

SEATS & RESTRAINT SYSTEMS

ACCESSORIES & ATTACHMENTS

BODY COMPONENTS & ATTACHMENTS

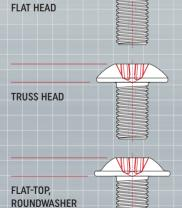
THREAD-FORMING SCREWS

SCREWS FOR PANEL NUTS & INSERTS

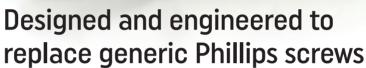


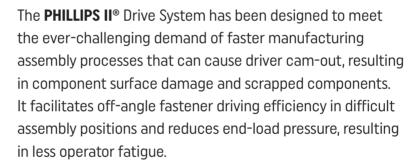





















FFATURES

Carried Enhanced cruciform drive with anti-cam-out recess ACR® technology

BENFFITS

- Virtually eliminates cam-out
- \$\text{Improves off-angle drive efficiency}\$
- Reduces burred screwheads and marred components
- Aids in disassembly for more effective maintenance and service
- Speeds assembly while reducing defects and rework
- Field service compatible with generic Phillips driver bits
- Reduced end-load pressure
- Characteristics by Lowers operator fatigue and increases productivity

Assures global system quality and compatibility

- Distinctive head marking that easily identifies a PHILLIPS II® Drive System
- Phillips Screw Company quality inspections

The Phillips Screw Company® 110 Haverhill Road, Building A, Suite. 401, Amesbury, MA 01913, U.S.A.



HEAD

🕡 (781) 224-9750 📵 automotive@phillips-screw.com 🛮 W phillips-screw.com



